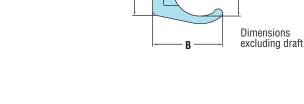






- For mounting Heyco-Flex Conduit or Tubing securely into place, vertically or horizontally. See pages 2-1, 2-2, and 2-18.
- Only fingertip pressure is required to snap conduit or tubing into bracket.
- Low profile design for space savings and pleasing appearance.
- Recommended distance between brackets at intervals not greater than 3 feet (1m) as required by Article 351-27 of 1996 NEC.
- Use one standard #10 (4-5M) screw for attaching bracket to panel (screw not included).
- Resist salt water, weak acids, gasoline, alcohol, oil, grease, and common solvents.

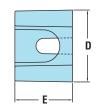




## **Heyco-Flex**<sup>™</sup> **Mounting Brackets**

FITS CONDUIT/	PART NO.		DESCRIPTION	PART DIMENSIONS									
TUBING	Black	Gray		A Inside Dia.		B Length in. mm.		C Height in.   mm.		D Outside Dia. in.   mm.		E Width in.   mm.	
3/8 1/2 3/4	1025 1027 1029 1031	1026 1028 1030 1032	HFB 3/8 HFB 1/2 HFB 3/4 HFB 1	.66 .79 1.05 1.24	16,9 20,0 26,7 31.5	.91 1.07 1.27 1.52	23,2 27,3 32,2 38.6	.72 .71 .67	18,2 18,0 17,0 21.3	.90 1.06 1.31 1.53	22,9 26,8 33,2 38,9	.75	19,1

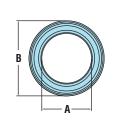
Standard color black or gray.



## Heyco<sup>®</sup> Sealing Washers

Will Fit These Electrical Fitting NPT Trade Sizes	PART NO. Black	DESCRIPTION	A Inside Diameter		PART DIMI B Outsi Diam	de	C Thickness	
			in.	mm.	in.	mm.	in.	mm.
1/4	3258	SW 1/4	.54	13,7	.80	20,2		
3/8	3259	SW 3/8	.67	17,0	1.01	25,5	.13	3,2
1/2	3260	SW 1/2	.85	21,6	1.24	31,5		
3/4	3261	SW 3/4	1.03	26,2	1.50	38,1	.14	3,4
1	3262	SW 1	1.28	32,5	1.77	45,0	.18	4,6
1-1/4	3264	SW 1-1/4	1.66	42,2	2.16	54,8	.16	4,1
1-1/2	3265	SW 1-1/2	1.86	47,2	2.44	62,0	.10	1,1
2	3257	SW 2	2.32	58,9	2.93	74,4	.18	4,6

Standard color black.





- For use with Heyco-Flex fittings.
- · Liquid tight, dust tight, and oil tight at enclosure.
- Suitable for wet locations requiring a separate gasket between the box and fitting.
- Also suitable for other panel sealing applications.
- Easy to install since washers seal off on the perimeter, not on the connector threads.
- Special double sealing ridges compensate for minor unevenness at enclosure.

Material HFB - Nylon 6/6 SW - Thermoplastic Elastomer

Flammability Rating HFB - 94V-2 SW - 94V-0 -22°F (-30°C) to 221°F (105°C) Temperature Range